1-058 Cams

Quarter-Turn Pr14.1 cutout, Optional L and H dimension

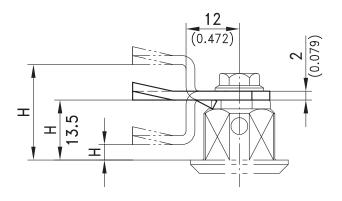
Special cams for Quarter-Turn series with part number beginning with 220

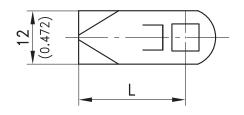
Material:

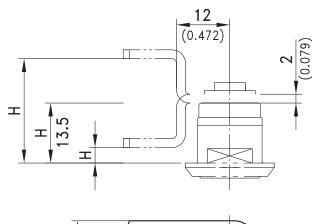
· Cams: Steel, Zinc Plated

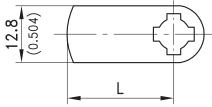












		L and H in mm	Part No.	See Page
а	 Part No. for cams with square connection and variable L and H dimensions 	Example Part No cam with square connection with L=24 and H=34: 220-1024.00-00034	220-10LL.00-000HH	01.14, 01.17, 01.19, 01.82
b	 Part No. for cams with star connection and variable L and H dimensions 	Example Part No cam with star connection with L=24 and H=34: 220-2024.00-00034	220-20LL.00-000HH	01.16, 01.83